

LAMINAGE AGRO INC. TEST REPORT

SCOPE OF WORK

REPORT OF TESTING 10MM THICK PVC WALL AND CEILING PANELS FOR COMPLIANCE WITH THE APPLICABLE REQUIREMENTS OF THE FOLLOWING CEITERIA: CAN/ULC \$102.2-18, STANDARD METHOD OF TESTING FOR SURFACE BURNING CHARACTERISTIS OF FLOORCOVERIG, AND MISCELLANEOUS MATERIALS AND ASSEMBILIES.

REPORT NUMBER

10389346COQ-001 R0 **TEST DATE(S)**

04/18/19 - 04/18/19

ISSUE DATE

04/23/19

PAGES

15

DOCUMENT CONTROL NUMBER

GFT-OP-10c (AUGUST 27, 2018) © 2017 INTERTEK





Telephone: 604-520-3321 www.intertek.com/building

TEST REPORT FOR LAMINAGE AGRO INC.

Report No.: 10389346COQ-001 R0

Date: 04/23/19

REPORT ISSUED TO

Laminage Agro Inc. 1195 Principale Granby, QC J2J 0M3 CAN

SECTION 1

SCOPE

Intertek Building & Construction (B&C) was contracted by Laminage Agro Inc. to perform testing in accordance with S102.2-18 Standard Method of Test for Surface Burning Characteristics of Flooring, Floor Covering, and Miscellaneous Materials and Assemblies., on their 10mm thick PVC wall and ceiling panels. Results obtained are tested values and were secured by using the designated test method(s). Testing was conducted at Intertek Testing Services NA Ltd. (Intertek) test facility in Coquitlam, BC Canada.

This report does not constitute certification of this product nor an opinion or endorsement by this laboratory.

SECTION 2

SUMMARY OF TEST RESULTS

The samples of 10mm thick PVC wall and ceiling panels submitted by Laminage Agro Inc. were tested in accordance with S102.2-18, Standard Method of Test for Surface Burning Characteristics of Flooring, Floor Covering, and Miscellaneous Materials and Assemblies.

The product test results are presented in Section 7 of this report.

For INTERTEK B&C:

COMPLETED BY: Sean Fewer REVIEWED BY: Greg Philp

TITLE: Senior Technician – B&C

GNATURE: SIGNATURE. Gregory Philips

 SIGNATURE:
 SIGNATURE:

 DATE:
 04/23/19

 DATE:
 04/23/19

This report is for the exclusive use of Intertek's Client and is provided pursuant to the agreement between Intertek and its Client. Intertek's responsibility and liability are limited to the terms and conditions of the agreement. Intertek assumes no liability to any party, other than to the Client in accordance with the agreement, for any loss, expense or damage occasioned by the use of this report. Only the Client is authorized to permit copying or distribution of this report and then only in its entirety. Any use of the Intertek name or one of its marks for the sale or advertisement of the tested material, product or service must first be approved in writing by Intertek. The observations and test results in this report are relevant only to the sample(s) tested. This report by itself does not imply that the material, product, or service is or has ever been under an Intertek certification program.



Telephone: 604-520-3321 www.intertek.com/building

TEST REPORT FOR LAMINAGE AGRO INC.

Report No.: 10389346COQ-001 R0

Date: 04/23/19

SECTION 3

TEST METHOD(S)

The specimens were evaluated in accordance with the following:

CAN/ULC S102.2-18, Standard Method of Test for Surface Burning Characteristics of Flooring, Floor Covering, and Miscellaneous Materials and Assemblies.

SECTION 4

MATERIAL SOURCE/INSTALLATION

Samples were submitted to Intertek directly from the client and were not independently selected for testing and Intertek accepts no responsibility for any inaccuracies provided. The sample material was received at the Evaluation Center on April 4, 2019.

SECTION 5

EQUIPMENT

ASSET #	DESCRIPTION	MODEL	CAL DUE DATE
WH 2189	Photocell	Huygen 856	10/09/19
WH 2190	Smoke Opacity Meter	Huygen	10/09/19
WH 2494	Data Logger	Yokogawa DA100	07/18/19

SECTION 6

LIST OF OFFICIAL OBSERVERS

NAME	COMPANY
Sean Fewer	Intertek B&C
Greg Philp	Intertek B&C



Telephone: 604-520-3321 www.intertek.com/building

TEST REPORT FOR LAMINAGE AGRO INC.

Report No.: 10389346COQ-001 R0

Date: 04/23/19

SECTION 7

TEST CALCULATIONS

The results of the tests are expressed by indexes, which compare the characteristics of the sample under tests relative to that of select grade red oak flooring and inorganic-cement board.

(A) Flame Spread Rating:

This index relates to the rate of progression of a flame along a sample in the 25 foot tunnel. A natural gas flame is applied to the front of the sample at the start of the test and drawn along the sample by a draft kept constant for the duration of the test. An observer notes the progression of the flame front relative to time.

The test apparatus is calibrated such that the flame front for red oak flooring passes out the end of the tunnel in five minutes, thirty seconds (plus or minus 15 seconds).

(B) Smoke Developed:

A photocell is used to measure the amount of light, which is obscured by the smoke passing down the tunnel duct. When the smoke from a burning sample obscures the light beam, the output from the photocell decreases. This decrease with time is recorded and compared to the results obtained for red oak, which is defined to be 100.

SECTION 8

TEST SPECIMEN DESCRIPTION

Upon receipt of the samples at the Intertek Coquitlam laboratory they were placed in a conditioning room where they remained in an atmosphere of 23 \pm 3°C (73.4 \pm 5°F) and 50 \pm 5% relative humidity.

The sample material was identified by the client as Laminage Agro 10mm thick PVC wall and ceiling panels and was white in color.

For each trial run, 17 3/8 in. wide by 24 ft. of sample material was placed on the floor of the tunnel. A layer of 6mm reinforced cement board was placed on the upper ledges of the tunnel, the tunnel lid was lowered into place, and the samples were then tested in accordance with CAN/ULC S102.2-18.



Telephone: 604-520-3321 www.intertek.com/building

TEST REPORT FOR LAMINAGE AGRO INC.

Report No.: 10389346COQ-001 R0

Date: 04/23/19

SECTION 9

TEST RESULTS

(A) Flame Spread

The resultant flame spread ratings are as follows: (Rating rounded to nearest 5)

Laminage Agro 10mm thick PVC wall and ceiling panels	Flame Spread	Flame Spread Rating
Run 1	13	
Run 2	12	10
Run 3	9	

(B) Smoke Developed

The areas beneath the smoke developed curve and the related classifications are as follows: (Classification rounded to nearest 5)

Laminage Agro 10mm thick PVC wall and ceiling panels	Smoke Developed	Smoked Developed Classification
Run 1	281	
Run 2	295	285
Run 3	284	

(C) Observations

During the test runs, surface ignition occurred between 41 and 56 seconds; the flame then began to progress along the sample length until it reached the maximum flame spread. This was the case for all three test runs.



Telephone: 604-520-3321 www.intertek.com/building

TEST REPORT FOR LAMINAGE AGRO INC.

Report No.: 10389346COQ-001 R0

Date: 04/23/19

SECTION 10

CONCLUSION

The samples of Laminage Agro 10mm thick PVC wall and ceiling panels submitted by Laminage Agro Inc exhibited the following flame spread characteristics when tested in accordance with S102.2-18, Standard Method of Test for Surface Burning Characteristics of Flooring, Floor Covering, and Miscellaneous Materials and Assemblies.

A series of three test runs of material was conducted to conform to the requirements of the National Building Code of Canada.

Sample Material	Flame Spread Rating	Smoke Developed Classification	
Laminage Agro 10mm thick PVC wall and ceiling panels	10	285	

The conclusions of this test report may not be used as part of the requirements for Intertek product certification. Authority to Mark must be issued for a product to become certified.

Version: AUGUST 27, 2018 Page 6 of 15 GFT-OP-10c



Telephone: 604-520-3321 www.intertek.com/building

TEST REPORT FOR LAMINAGE AGRO INC.

Report No.: 10389346COQ-001 R0

Date: 04/23/19

SECTION 11

TEST DATA (6 PAGES)



Telephone: 604-520-3321 www.intertek.com/building

TEST REPORT FOR LAMINAGE AGRO INC.

Report No.: 10389346COQ-001 R0

Date: 04/23/19

CAN/ULC S102.2-18 DATA SHEETS Run 1

Standard:

Canadian ULC S102.2

Page 1 of 2

Client: Laminage Agro Inc.

Date: 04 18 2019

Project Number: 103898346

Test Number: 1

Operator: Sean Fewer

Specimen ID: Pvc panel

TEST RESULTS

FLAMESPREAD INDEX: 15

SMOKE DEVELOPED INDEX: 280

SPECIMEN DATA . . .

Time to Ignition (sec): 41

Time to Max FS (sec): 244

Maximum FS (mm): 1104.4

Time to 527 C (sec): Never Reached

Time to End of Tunnel (sec): Never Reached

Max Temperature (C): 267

Time to Max Temperature (sec): 597 Total Fuel Burned (cubic feet): 45.70

FS*Time Area (M*min): 6.9

Smoke Area (%A*min): 442.9

Unrounded FSI: 12.7

Unrounded SDI: 281.2

CALIBRATION DATA . . .

Time to Ignition of Last Red Oak (Sec): 48.0

Red Oak Smoke Area (%A*min): 157.5

Tested By: 5F

Reviewed By:



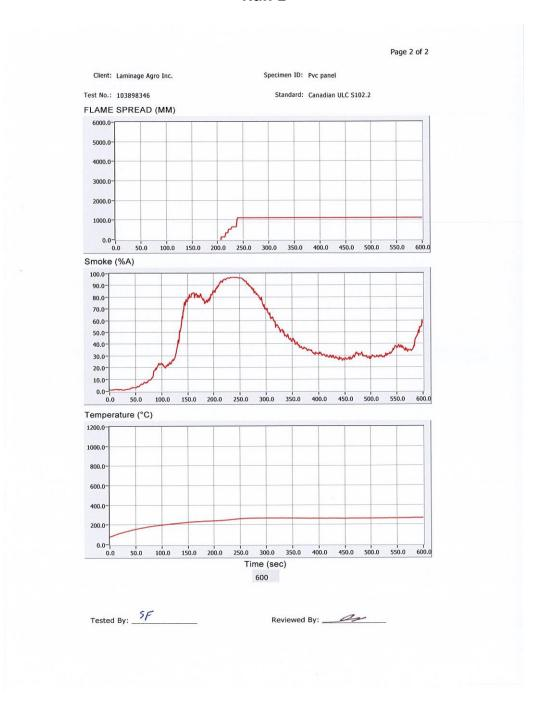
Telephone: 604-520-3321 www.intertek.com/building

TEST REPORT FOR LAMINAGE AGRO INC.

Report No.: 10389346COQ-001 R0

Date: 04/23/19

CAN/ULC S102.2-18 DATA SHEETS Run 1





Telephone: 604-520-3321 www.intertek.com/building

TEST REPORT FOR LAMINAGE AGRO INC.

Report No.: 10389346COQ-001 R0

Date: 04/23/19

CAN/ULC S102.2-18 DATA SHEETS Run 2

Page 1 of 2 Standard: Canadian ULC S102.2 Client: Laminage Agro Inc. Date: 04 18 2019 Project Number: 103898346 Test Number: 2 Operator: Sean Fewer Specimen ID: PVC Panel **TEST RESULTS** FLAMESPREAD INDEX: 10 SMOKE DEVELOPED INDEX: 295 SPECIMEN DATA . . . Time to Ignition (sec): 56 Time to Max FS (sec): 565 Maximum FS (mm): 1507.0 Time to 527 C (sec): Never Reached Time to End of Tunnel (sec): Never Reached Max Temperature (C): 274 Time to Max Temperature (sec): 600 Total Fuel Burned (cubic feet): 45.70 FS*Time Area (M*min): 6.7 Smoke Area (%A*min): 464.5 Unrounded FSI: 12.4 Unrounded SDI: 294.9 CALIBRATION DATA . . . Time to Ignition of Last Red Oak (Sec): 48.0 Red Oak Smoke Area (%A*min): 157.5 SF Reviewed By: Tested By:



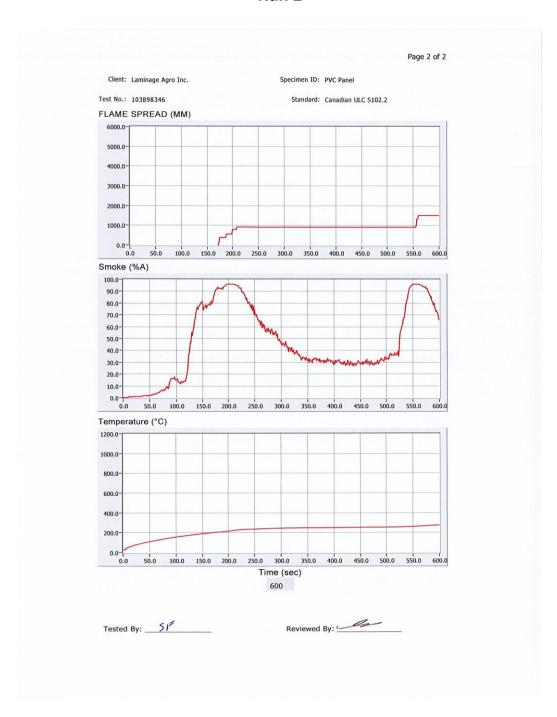
Telephone: 604-520-3321 www.intertek.com/building

TEST REPORT FOR LAMINAGE AGRO INC.

Report No.: 10389346COQ-001 R0

Date: 04/23/19

CAN/ULC S102-18 DATA SHEETS Run 2





Telephone: 604-520-3321 www.intertek.com/building

TEST REPORT FOR LAMINAGE AGRO INC.

Report No.: 10389346COQ-001 R0

Date: 04/23/19

CAN/ULC S102.2-18 DATA SHEETS Run 3

Standard:	Canadian Ul	C S102.2		Page 1 of 2
Client	Laminage Agro Inc.			
	04 18 2019			
Project Number:				
Test Number:	Sean Fewer			
Operator:	Sean Fewer			
Specimen ID:	PVC Panel			
TEST RESULTS				
	FLAMESPREAD INDEX:	10		
SMO	KE DEVELOPED INDEX:	285		
SPECIMEN DATA				
	Time to Ignition (sec):	42		
	Time to Max FS (sec):			
	Maximum FS (mm):			
New York Control of the Control of t	Time to 527 C (sec):			
Tir	me to End of Tunnel (sec):			
Ti 4	Max Temperature (C): Max Temperature (sec):			
	Fuel Burned (cubic feet):			
1010	r der barried (edbie leety.			
	FS*Time Area (M*min):	4.8		
	Smoke Area (%A*min):			
	Unrounded FSI:			
	Unrounded SDI:	284.3		
1600				
CALIBRATION DATA				
Time to Ignition	of Last Red Oak (Sec):	48.0		
Red Oak	Smoke Area (%A*min):	157.5		
Tested By: 5F			Reviewed By:	



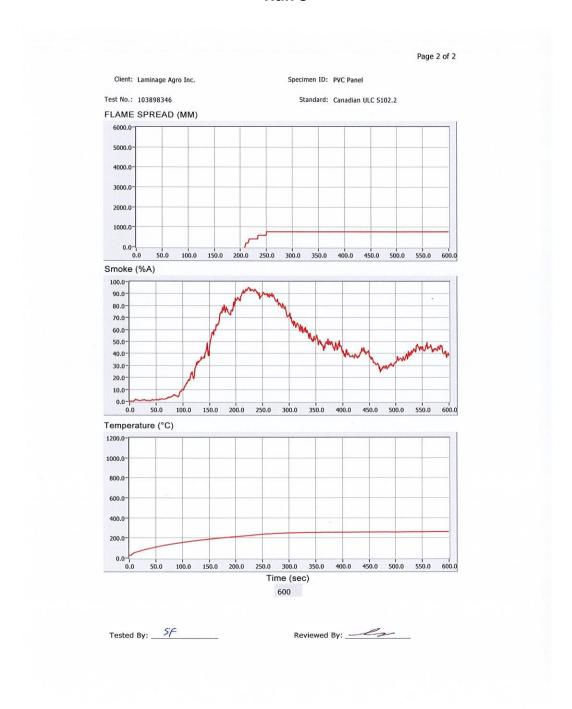
Telephone: 604-520-3321 www.intertek.com/building

TEST REPORT FOR LAMINAGE AGRO INC.

Report No.: 10389346COQ-001 R0

Date: 04/23/19

CAN/ULC S102.2-18 DATA SHEETS Run 3





Telephone: 604-520-3321 www.intertek.com/building

TEST REPORT FOR LAMINAGE AGRO INC.

Report No.: 10389346COQ-001 R0

Date: 04/23/19

SECTION 12 PHOTOGRAPHS



Photo No. 1 Pre Test



Photo No. 2 Post Test



Telephone: 604-520-3321 www.intertek.com/building

TEST REPORT FOR LAMINAGE AGRO INC.

Report No.: 10389346COQ-001 R0

Date: 04/23/19

SECTION 13

REVISION LOG

REVISION #	DATE	PAGES	REVISION
0	04/23/19	N/A	Original Report Issue